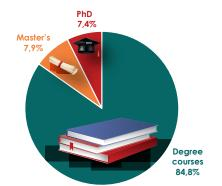
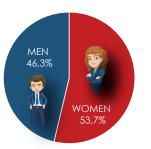
## THE UNIVERSITY FACT'S IN NUMBERS 2018





**STUDENTS** Total = 22.274



#### UMAN RESOURCES

Teaching and research staff = 2.269 Departments = 38 Administrative Staff and Services = 1.000

#### OFERTA FORMATIVA

56 degrees (3 double and 4 shared with affiliated centres)

56 university master's courses

25 doctoral programmes



#### **RECURSOS MATERIALES Y ECONÓMICOS**

16 own centres (11 faculties and 5 schools) 3 affiliated centres

208.324.589 euros annual budget









**SOCIAL RESPONSIBILITY REPORT** 

Universidad de Oviedo Universida d'Uviéu University of Oviedo

## THE UNIVERSITY OF OVIEDO'S **COMMITMENT UNDER THE 2030 AGENDA**

The Social Responsibility Report is a mean of providing and sharing information about the institution's main activities in the areas of teaching, research, knowledge transfer and management, as part of our statutory remit to serve civil society. It shows contributions through the generations every day, sometimes silently, to the atteinment of Sustainable Development Goals (SDGs).

In October, we hosted the 28th CRUE's Commission for Sustainability, which I have the honour of chairing, where more tan 150 experts have been welcomed in Mieres. During this forum it became clear that universities' responsibility in society's transition towards the 2030 Agenda lies in raising awareness among younger generations. Therefore, Spanish universities, through the CRUE, have signed the United Nations' Climate Emergency Declaration.

We also welcome the achievement of our institution in the latest UI GreenMetric World University Rankings assessment lead by the University of Indonesia, in which the University of Oviedo became 75th place ranking list, one of the 100 most sustainable higher education institutions on the

Finally, the 25th United Nations Climate Change Conference was held in our country, where Spanish universities demostrate the full potential for change.



DL. AS 598-2020



2 18

www.uniovi.es





garcia

RECTOR OF THE

UNIVERSITY OF OVIEDO

# INTERNAL

#### STUDENTS

- IND\_4.1 Students enrolled on oficial courses
- ND 4.2 Official academic choice
- 1ND\_4.8 Satisfation
- IND\_9.5 **Talent and enterpreneurship programmes**
- IND\_10.5 **Scholarship holders**

### TRS (TEACHING AND RESEARCH STAFF

- IND\_4.9 **Teaching innovation projects**
- IND\_4.10 **Teaching innovation conference**
- IND\_5.5 **Female university proffesors**
- ♠ IND\_9.3 Acredited research groups
- IND 9.4 Clusters

#### AAS (ADMINISTRATIVE AND SERVICE STAFF)

■ IND\_16.2 **Service charters** 

#### **GOVERNMENT BODIES**

IND\_5.4 Females in academic positions

1ND\_3.2 / IND 3.5 **Health** 

promotion campaigns

IND\_ 3.4 Health and safety at work training

IND 3.1 **Sports facilities** 

IND\_4.11 Cross-departamental training

- IND\_11.1 Bicycle parking spaces
- IND\_11.2 Electric vehicle recharging points
- ↑ IND\_11.3 / IND\_11.4 **Green areas**

**GRADUATES** 

- IND\_3.3 of health-related professions
- ↑ IND\_ 4.5 Students graduating
- ↑ IND\_4.7 Assessment of skills
- IND\_5.6 of gender and diversity
- IND 12.1 of environment-related courses

## EMPLOYERS NETWORK & COLLABORATORS

↑ IND\_9.2 Chair agreements

#### SOCIETY

↑ IND\_10.4 **Senior programme** 

#### UNIVERSITIES

↑ IND\_17.2 **GreenMetric** 

## REGULATORS

EXTERNAL

### EUROPEAN UNION, NATIONAL AND REGIONAL GOVERNMENT

IND\_ 4.3 Renewal of all the acreditations of official courses ANECA for the vear





















**TEACHING** 




















































▶ IND\_8.1 **Time taken to** 

↑ IND\_8.2 Employment rate

as at graduation year

IND 8.4 Employment

IND\_8.4 Employment

get first job

**Placement**